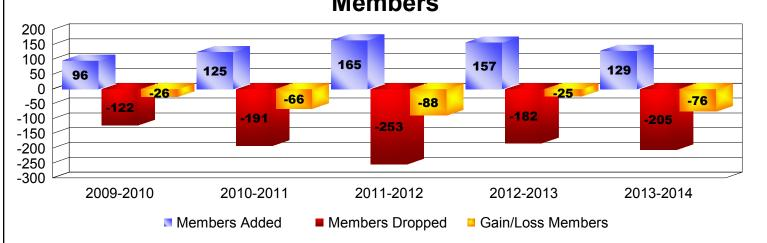
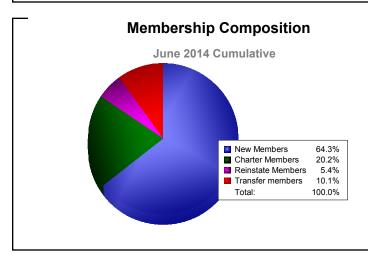
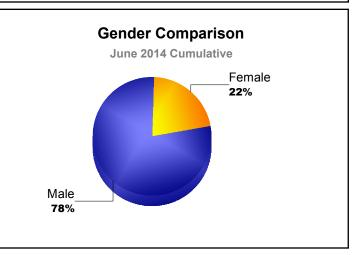
District 105 A

Year	New Clubs	Dropped Clubs	Gain/ Loss Clubs	New Members	Charter Members	Reinstate Members	Transfer Members	Total Member Added	Total Members Dropped	Gain/ Loss Members
2009-2010	0	0	0	90	0	3	3	96	-122	-26
2010-2011	0	-1	-1	109	0	6	10	125	-191	-66
2011-2012	1	-7	-6	110	27	5	23	165	-253	-88
2012-2013	1	0	1	108	24	13	12	157	-182	-25
2013-2014	1	-5	-4	83	26	7	13	129	-205	-76
Average	1	-3	-2	100	15	7	12	134	-191	-56
-1 -1 -1 -1 -1 -1 -7 -6 -5 -4 -5 -4 -5 -4 -5 -6 -7 -7 -6 -7 -7 -6 -7 -7 -6 -7 -7 -6 -7 -7 -6 -7 -7 -6 -7 -7 -6 -7 -7 -6 -7 -7 -6 -7 -7 -6 -7 -7 -7 -6 -7 -7 -7 -7 -7 -7 -7 -7										
2009-2010			2010-2011 New Clubs		2011-20		2012-2013 2013-2014 s Gain/Loss Clubs			
Members										







MBR0065